



Mark Scheme (Results)

October 2023

Pearson Edexcel International Advanced Level In Economics (WEC13) Unit 3: Business behaviour Edexcel and BTEC Qualifications

Edexcel and BTEC qualifications are awarded by Pearson, the UK's largest awarding body. We provide a wide range of qualifications including academic, vocational, occupational and specific programmes for employers. For further information visit our qualifications websites at <u>www.edexcel.com</u> or <u>www.btec.co.uk</u>. Alternatively, you can get in touch with us using the details on our contact us page at <u>www.edexcel.com/contactus</u>.

Pearson: helping people progress, everywhere

Pearson aspires to be the world's leading learning company. Our aim is to help everyone progress in their lives through education. We believe in every kind of learning, for all kinds of people, wherever they are in the world. We've been involved in education for over 150 years, and by working across 70 countries, in 100 languages, we have built an international reputation for our commitment to high standards and raising achievement through innovation in education. Find out more about how we can help you and your students at: www.pearson.com/uk

October 2023 Question Paper Log Number P75612RA Publications Code WEC13_01_2310_MS All the material in this publication is copyright © Pearson Education Ltd 2023

PMT

General Marking Guidance

- All candidates must receive the same treatment. Examiners must mark the first candidate in exactly the same way as they mark the last.
- Mark schemes should be applied positively. Candidates must be rewarded for what they have shown they can do rather than penalised for omissions.
- Examiners should mark according to the mark scheme not according to their perception of where the grade boundaries may lie.
- There is no ceiling on achievement. All marks on the mark scheme should be used appropriately.
- All the marks on the mark scheme are designed to be awarded. Examiners should always award full marks if deserved, i.e. if the answer matches the mark scheme. Examiners should also be prepared to award zero marks if the candidate's response is not worthy of credit according to the mark scheme.
- Where some judgement is required, mark schemes will provide the principles by which marks will be awarded and exemplification may be limited.
- When examiners are in doubt regarding the application of the mark scheme to a candidate's response, the team leader must be consulted.
- Crossed out work should be marked UNLESS the candidate has replaced it with an alternative response.

Question	Quantitative skills assessed	Answer	Mark
1	QS9: Interpret, apply and analyse information in written, graphical, tabular and numerical forms.	The only correct answer is D A is incorrect because this is impacted by the demand for labour B is incorrect because the rate of unemployment should fall C is incorrect because an increase in immigration would increase the population	(1)
2	QS9: Interpret, apply and analyse information in written, graphical, tabular and numerical forms	The only correct answer is B A is incorrect because high legal costs reduce contestability C is incorrect because patent protection would reduce contestability D is incorrect because regulatory capture is a form of government failure	(1)
3	QS4: Construct and interpret a range of standard graphical forms QS9: Interpret, apply and analyse information in written, graphical, tabular and numerical forms.	The only correct answer is A B is incorrect because there can only be super-normal profits in the short-run C is incorrect because it is not operating at the MES D is incorrect because price is not equal to marginal cost	(1)
4	QS4: Construct and interpret a range of standard graphical forms QS9: Interpret, apply and analyse information in written, graphical, tabular and numerical forms.	The only correct answer is C A is incorrect because higher rent would cause supernormal profits to decrease B is incorrect because higher rent would cause supernormal profits to decrease but the price remains constant D is incorrect because the supernormal profit would decrease and the price remains constant	(1)

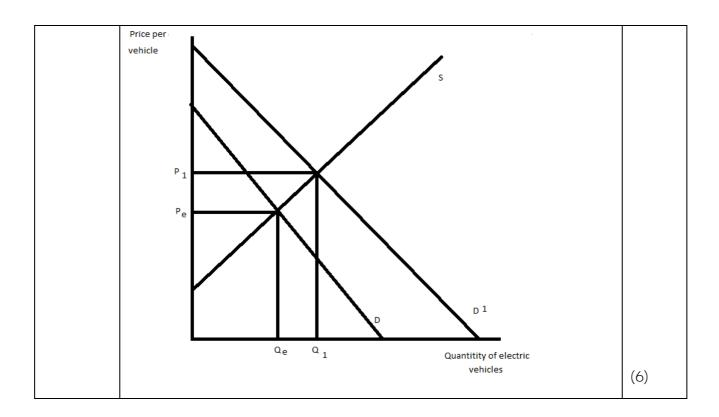
5	QS4: Construct and interpret a range of standard graphical forms QS6: Calculate cost revenue and profit (marginal, average, totals) QS9: Interpret, apply and analyse information in written, graphical, tabular and numerical forms.	The only correct answer is C A is incorrect because this is the AFC at 20 000 shirts B is incorrect because this is the AFC at 15 000 shirts D is incorrect because this is the AFC at 5 000 shirts	(1)
6	QS8: Make calculations of elasticity and interpret the result QS9: Interpret, apply and analyse information in written, graphical, tabular and numerical forms.	The only correct answer is B A is incorrect because the demand is more price elastic in the daytime than the evening. C is incorrect because the supply of seats in a cinema would be perfectly inelastic D is incorrect because the elasticity of supply will not vary between the daytime and evening	(1)

Section B

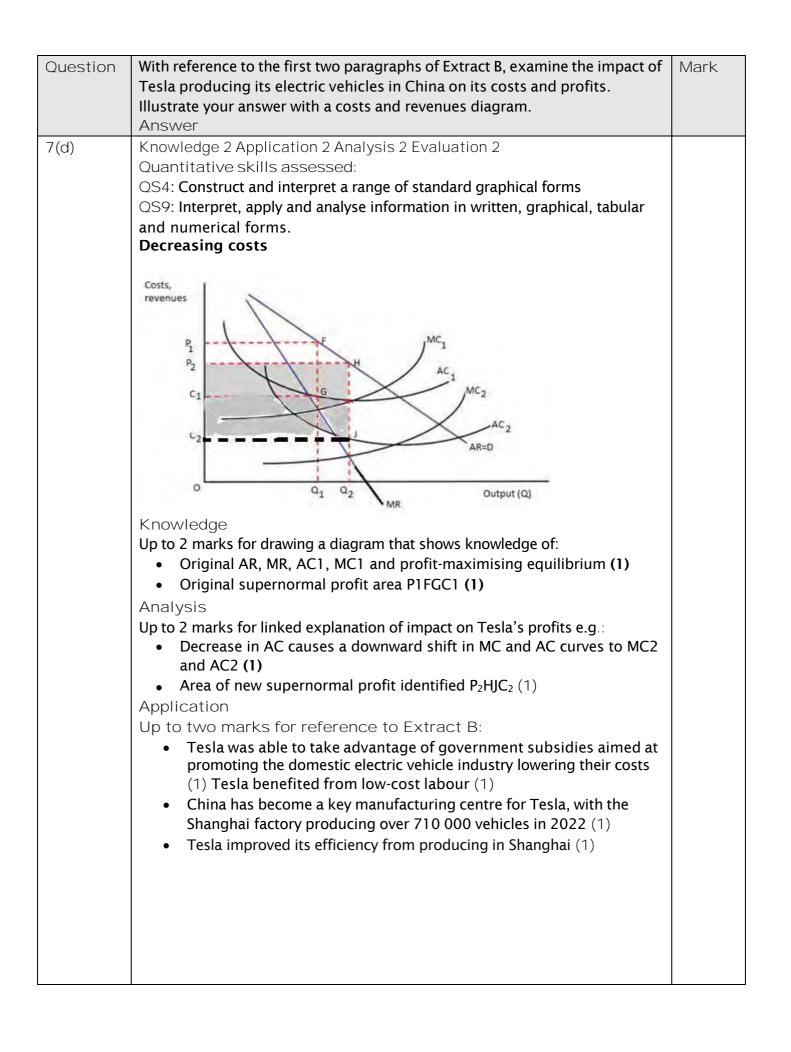
Question	of the Model 3 Rear Wheel Drive vehicle between January and October 2022.	Mark
7(a)	Answer Application 2	
	Quantitative skills assessed: QS2: Calculate, use and understand percentages, percentage changes and percentage point changes QS9: Interpret, apply and analyse information in written, graphical, tabular and numerical forms. Up to 2 marks for calculation: (266-280) = -14 (1)/ (266-280)/ 280 X100 (1) (-14/280) x 100 = -5% (1)	
	NB: Award full marks for correct answer (5% or 5) regardless of working NB: Award full marks if negative sign is missing	(2)

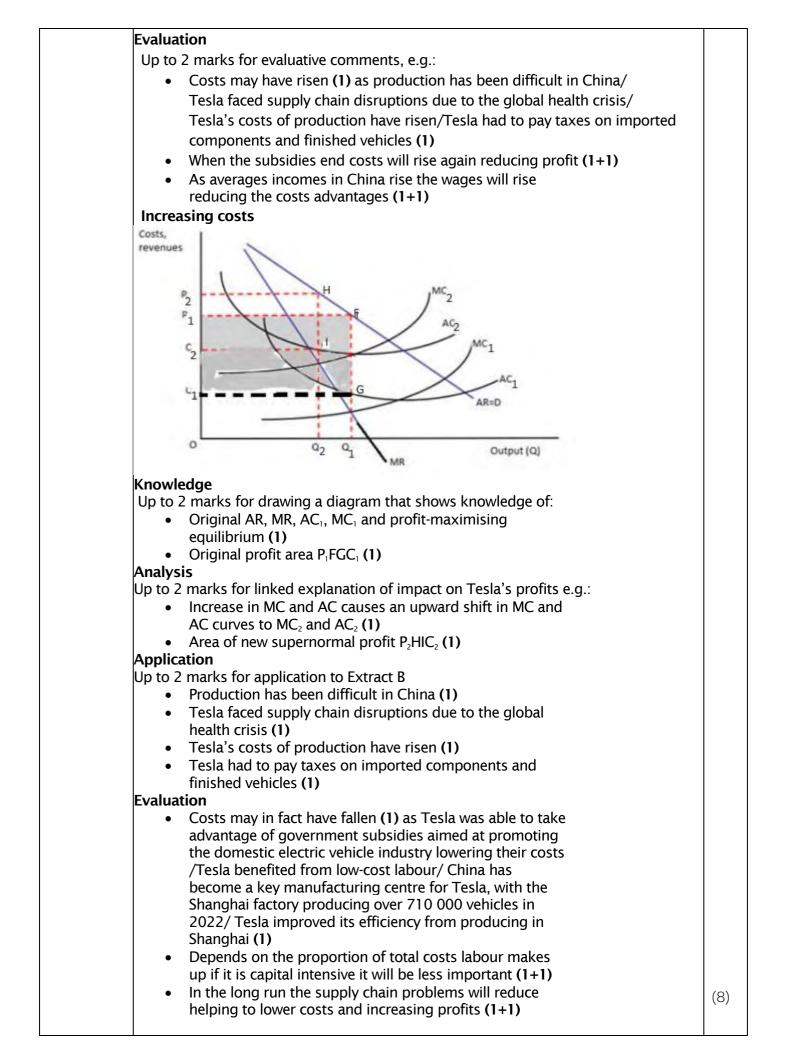
	PM7	

Question	Reference to Extract A, analyse two reasons why sales of electric vehicles in China increased.	Mark
	Illustrate your answer with a supply and demand diagram. Answer	
7 (b)	 Knowledge 2, Application 2, Analysis 2 Quantitative skills assessed: QS4: Construct and interpret a range of standard graphical forms QS9: Interpret, apply and analyse information in written, graphical, tabular and numerical forms. Knowledge Up to 2 marks for the diagram showing: Original supply, demand and equilibrium price and quantity (1) New equilibrium price and quantity having correctly shifted demand (1) 	
	 Analysis Up to two marks for reasons from Extract A, e.g.: Measures to reduce CO₂ emissions in order to meet its climate change goals by 2030 (1) Increasing the number of charging points (1) Raising the tax on non-electric vehicles (1) The global increase in the price of fuel has also led to an increase in demand for electric vehicles (1) 	
	 Application 1 mark for correct shift of demand on diagram: Shift demand to the right (1) 1 mark for reference to change in sales: Between 2021 and 2022 the sales of electric vehicles in China increased by 83% to 5.92 million (1) 	



Question	With reference to Figure 1 and Extract B, explain the market structure that best describes the electric vehicle market in China. Answer	Mark
7(c)	Knowledge 2 Application 2 Quantitative skills assessed:	
	QS2: Calculate, use and understand percentages, percentage changes and percentage point changes QS9: Interpret, apply and analyse information in written, graphical, tabular and numerical forms.	
	Knowledge: 1 mark for identification of oligopoly (1) 1 mark for identification of a characteristic of oligopoly e.g.	
	 a few dominant firms/ a high concentration ratio/ interdependence/ high barriers to entry/ 	
	 imperfect information/ differentiated goods/ non-price competition (1) 	
	Application up to 2 marks for application to Figure 1 or Extract B (1+1): Figure 1	
	 The three-firm concentration ratio is 53%/ The four-firm concentration ratio is 59%/ The five-firm concentration ratio is 64%/ The six-firm concentration ratio is 68% (1+1) 	
	 Extract B: The lower prices of Tesla's electric vehicles had a significant impact on its competitors/ Domestic and other international manufacturers responded by reducing their prices for electric vehicles as they competed for market share (1) 	(4)





Question	(e) With reference to the information provided and your own knowledge, discuss the impact of Tesla reducing its prices on the behaviour of other electric vehicle manufacturers.	
7()	Indicative content	
7(e)	Indicative content guidance Answers must be credited by using the level descriptors (below) in line with the general marking guidance. The indicative content below exemplifies some of the points that candidates may make but this does not imply that any of these must be included. Other relevant points must also be credited. Quantitative skills assessed: QS9: Interpret, apply and analyse information in written, graphical, tabular and numerical forms.	
	Knowledge, Application, Analysis (8 marks) – indicative content	
	 Tesla has engaged in price competition Price competition is a type of competition where businesses competer against each other by offering lower prices for their goods or service Tesla has tried to attract more customers and increase market share by offering a lower cost alternative to other electric car producers Tesla's current market share of 12% is below that of SAIC (25%) and BYD (16%) Price leadership encouraged other electric car vehicle manufacturers to lower their prices There might be a price war in the Chinese car market Reward appropriate game theory matrix, supported with explanation Some manufacturers may use non-price competition as means of increasing their market shares e.g. advertising, branding, product differentiation 	
	• Tesla may be using limit pricing- the reduced prices are in place to limit the profits- this may reduce the likelihood of competitors entering the market to seek profit	
	 Predatory pricing is where the firm prices below its AVC in order to put pressure on the competition to leave the market as they will be loss making- this may result in loss of competitors/competitors exiting the market 	
	 Competitor may report Tesla to competition authorities for predatory pricing 	

Level	Mark	Descriptor
	0	No rewardable material.
Level 1	1-3	Displays isolated, superficial or imprecise knowledge and understanding of economic terms, principles, concepts, theories and models. Use of generic material or irrelevant information or inappropriate examples.
		Descriptive approach which has no chains of reasoning.
Level 2	4-6	Displays elements of knowledge and understanding of economic terms, principles, concepts, theories and models. Ability to apply knowledge and understanding to some elements of the question. Some evidence and contextual references are evident in the answer. Chains of reasoning in terms of cause and/or consequence are evident but they may not be developed fully or some stages are omitted.
Level 3	7-8	Demonstrates accurate and precise knowledge and understanding of economic terms, principles, concepts, theories and models. Ability to link knowledge and understanding in context using relevant examples which are fully integrated to address the broad elements of the guestion.

question.
Analysis is clear, coherent, relevant and focused. The answer demonstrates
logical and multi-stage chains of reasoning in terms of cause and/or
consequence.

Evaluation (6 marks) – indicative content
If electric vehicle manufacturers are able to differentiate their vehicles from
Tesla they may not need to compete over price
• There may be little impact on other vehicle manufacturers if they have a strong reputation for reliability, safety and quality
• Other vehicle manufacturers in China benefit from government subsidies and low wage costs. Therefore they can also lower prices and are not significantly impacted
• If Tesla/other vehicle manufacturers experience increase in costs in the long-run they may have to increase their prices
• Lower prices may decrease super-normal profits reducing the available capital to spend on non-price competition
• Firms are interdependent and therefore they will all copy each other's non-price competition strategy
• Vehicle manufacturers do not benefit if a price war starts as they may all lose revenue, reducing the incentive to continue to reduce prices
• SAIC is in a stronger position to withstand competition from Tesla given that its market share is more than double that of Tesla
Predatory pricing is illegal and Tesla may be fined/ lose consumer confidence

Level	Mark	Descriptor
	0	No rewardable material.
Level 1	1-2	Identification of generic evaluative comments. No supporting evidence/reference to context. No evidence of a logical chain of reasoning.
Level 2	3-4	Evidence of evaluation of alternative approaches Some supporting evidence/reference to context. Evaluation is supported by a partially-developed chain of reasoning.
Level 3	5-6	Evaluation recognises different viewpoints and/or is critical of the evidence. Appropriate reference to evidence/context. Evaluation is supported by a logical chain of reasoning.

Section C

Question	Evaluate policies that a government could use to control and regulate monopolies, such as PTCL. Illustrate your answer with an appropriate diagram(s). Indicative content
8	 Indicative content guidance Answers must be credited by using the level descriptors (below) in line with the general marking guidance. The indicative content below exemplifies some of the points that candidates may make, but this does not imply that any of these must be included. Other relevant points must also be credited. Quantitative skills assessed: QS4: Construct and interpret a range of standard graphical forms. QS9: Interpret, apply and analyse information in written, graphical, tabular and numerical forms. Price regulation: prevents monopolies from charging a price much higher than the price set under competitive market conditions. The government will set a maximum price below the current price (PM to PC) to increase allocative efficiency and reduce supernormal profits Limiting the amount of profit monopolies such as PTCL are allowed to make. A maximum level of profit can be set equal to what the regulator thinks a firm would earn in a competitive market. Performance targets: would increase the quality of services e.g. internet services provided in Pakistan. The government would monitor the quality of the service, e.g. speed, reliability and coverage and set targets to improve, this increases the performance of the business and improves the experience for the consumer Quality standards: the government could enforce standards e.g. to ensure that PTCL improve the quality of its service

 Regulatory authorities can regulate against anti-competitive practices such as predatory pricing or price discrimination. These monopolies could be fined. This acts as a deterrent for monopolies and discourages them from acting in a way that is negative for consumers Control mergers and takeovers to avoid the creation of monopolies. These monopolies could distort the market by reducing quality and/or increase prices. This would maintain the level of competition in the market maximising consumer welfare Nationalisation: Government control of monopolies would change their objectives to work in the interest of the consumer as the business would not have a profit incentive Measures to reduce barriers to entry e.g. subsidies to new entrants; reducing patent protection would increase competition in the market
NB if no diagram candidate can achieve a maximum of level 3

Level	Mark	Descriptor
	0	No rewardable material.
Level 1	1-3	Displays isolated, superficial or imprecise knowledge and understanding of economic terms, principles, concepts, theories and models. Use of generic material or irrelevant information or inappropriate examples. Descriptive approach which has no chains of reasoning.
Level 2	4-6	Displays elements of knowledge and understanding of economic terms, principles, concepts, theories and models. Limited application of knowledge and understanding to economic problems in context. A narrow response or superficial, only two-stage chains of reasoning in terms of cause and/or consequence.
Level 3	7-9	Demonstrates accurate knowledge and understanding of economic terms, principles, concepts, theories and models. Ability to apply knowledge and understanding to some elements of the question. Some evidence and contextual references are evident in the answer. Analysis is clear and coherent. Chains of reasoning in terms of cause and/or consequence are evident but they may not be developed fully or some stages are omitted.

Level 4	10-12	Demonstrates accurate and precise knowledge and understanding of economic terms, principles, concepts, theories and models. Ability to link knowledge and understanding in context using appropriate examples which are fully integrated to address the broad elements of the question. Analysis is clear, coherent, relevant and focused. The answer demonstrates logical and multi-stage chains of reasoning in terms of cause and/or consequence.

 Evaluation (8 marks) - indicative content Limiting profits can reduce dynamic efficiency. This might cause a lack of productive efficiency in the long-run the fine for not meeting the performance targets is too low, the monopoly would not have the
 incentive to change its production methods/services A lack of regulatory power may stop the regulator from effectively controlling the operations of the monopoly
 If price regulation is set too low, the monopoly may make a loss, reducing the opportunity for dynamic efficiency or causing the monopoly to close down
Regulatory capture means the regulator may act in the interests of the monopolists rather than consumers
 Unintended consequences e.g. reduced quality of service to consumer Information gaps mean the regulator does not have the required information to effectively control and regulate monopolists
Government failure may occur where government intervention results in a net welfare loss

`		
Level	Mark	Descriptor
	0	No rewardable material.
Level 1	1–3	Identification of generic evaluative comments. No supporting evidence/reference to context. No evidence of a logical chain of reasoning.
Level 2	4-6	Evidence of evaluation of alternative approaches. Some supporting evidence/reference to context. Evaluation is supported by a partially-developed chain of reasoning.
Level 3	7-8	Evaluation recognises different viewpoints and/or is critical of the evidence, leading to an informed judgement. Appropriate reference to evidence/context. Evaluation is supported by a logical chain of reasoning.

 Evaluate policies that a government could use to reduce the geographical immobility of labour and the occupational immobility of labour. Refer to industries of your choice in your answer. Indicative content
Indicative content guidance Answers must be credited by using the level descriptors (below) in line with the general marking guidance. The indicative content below exemplifies some of the points that candidates may make, but this does not imply that any of these must be included. Other relevant points must also be credited. Quantitative skills assessed: QS9: Interpret, apply and analyse information in written, graphical, tabular and numerical forms.
Occupational immobility of labour refers to the difficulty that workers face in switching between different occupations
 Belgium has a skills shortage as unemployed people are unable to fill the vacancies available. Policies to improve the occupational immobility of labour are therefore needed
 Policies to overcome occupational immobility of labour: Skills training programs: Governments may provide skills training programs to help workers acquire new skills and move to a different occupation Apprenticeship programs: Governments may offer apprenticeship programs e.g. in engineering or robotics, to provide training to increase vocational skills and fill gaps in the market Education and training subsidies: Governments may provide subsidies to support education and training programs for workers who are looking to move to a different occupation e.g. subsidies for workers training for medical
 professions Labour market information/support with job searches: Governments may provide up-to-date labour market information to help workers make informed decisions about their careers and the skills they need Support for small businesses: Governments may offer support to small businesses to create new job opportunities and reduce occupational immobility Tax incentives for employing workers: The government may offer tax incentives to employers who hire individuals who are facing difficulty finding workers.
work, such as those with disabilities Geographical immobility of labour is the difficulty of workers moving from one location to another
Policies to overcome geographical immobility of labour:

 Relocation assistance: e.g. The Government provides financial support to low-income workers/the unemployed who need to move for work, helping them with the cost of moving Housing subsidies: providing housing subsidies to low-income workers/the unemployed to help them afford to move to areas with better job opportunities with high living costs Transportation infrastructure: Improving transportation infrastructure, such as roads, train links and public transport, can make it quicker/easier for workers to move to areas with job opportunities Labour market information: better provision of information about job opportunities in different regions, to help workers make informed decisions about moving Job creation in local areas: encourage job creation in areas with high unemployment by providing tax incentives and other subsidies to businesses that locate in these areas Regional/industrial policy e.g. freeports or joining a trading bloc/ common market to reduce national barriers to the mobility of labour
NB: award a maximum of level 3 for a response that does not refer to industries NB: award a maximum of level 3 for a response that does not consider both types of immobility of labour

Level	Mark	Descriptor
	0	No rewardable material.
Level 1	1-3	Displays isolated, superficial or imprecise knowledge and understanding of economic terms, principles, concepts, theories and models. Use of generic material or irrelevant information or inappropriate examples. Descriptive approach which has no chains of reasoning.
Level 2	4-6	Displays elements of knowledge and understanding of economic terms, principles, concepts, theories and models. Limited application of knowledge and understanding to economic problems in context. A narrow response or superficial, only two-stage chains of reasoning in terms of cause and/or consequence.
Level 3	7-9	Demonstrates accurate knowledge and understanding of economic terms, principles, concepts, theories and models. Ability to apply knowledge and understanding to some elements of the question. Some evidence and contextual references are evident in the answer. Analysis is clear and coherent. Chains of reasoning in terms of cause and/or consequence are evident but they may not be developed fully or some stages are omitted.
Level 4	10-12	Demonstrates accurate and precise knowledge and understanding of economic terms, principles, concepts, theories and models. Ability to link knowledge and understanding in context using appropriate examples which are fully integrated to address the broad elements of the question. Analysis is clear, coherent, relevant and focused. The answer demonstrates logical and multi-stage chains of reasoning in terms of cause and/or consequence.

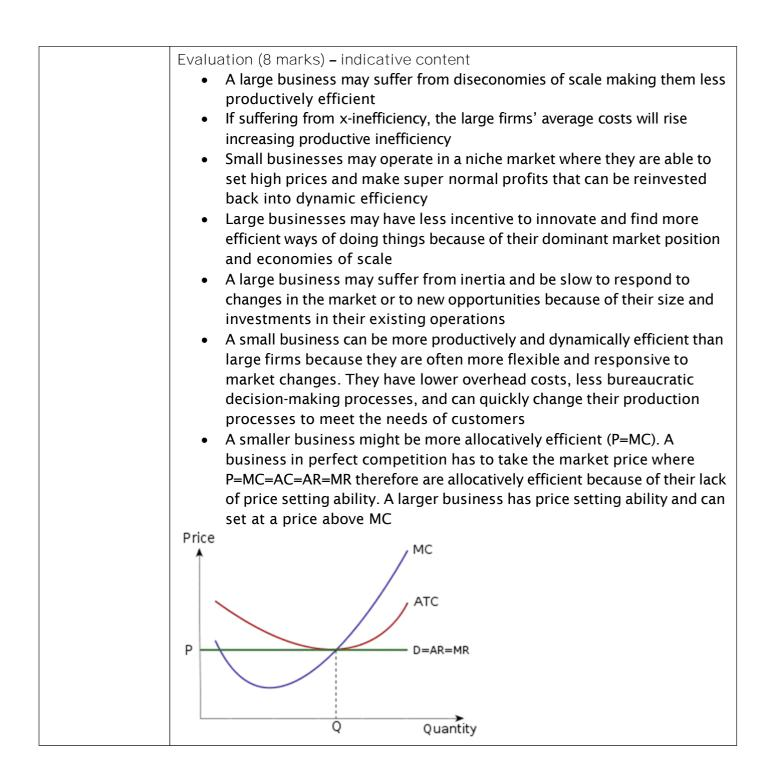
Evaluation (8 marks) – indicative content
Occupational immobility policies:
 There may be a lack of funding for policies to address immobility of labour. If there is a lack of government funding or political will to support these policies, they may not be implemented
 There could be structural barriers: factors such as discrimination or lack of access to education and training could be causing the immobility. Therefore, short-term policies are not likely to be effective
 Workers might be resistant to changes in their occupations
• The market conditions could change, and policies aimed at overcoming occupational immobility may not keep pace with these changes, or may not be flexible enough to respond to shifting labour market demands
 Workers may not have the skill level to retrain to fill gaps in the market
Geographical immobility policies:
 Individuals may have strong personal and family ties that prevent them from moving, such as caring for elderly relatives or having children in school
• Workers may resist moving, especially if they are familiar with their current community and have established social networks
 Policies are costly and require significant investment in infrastructure. if there is a lack of government funding they may not be implemented or be underfunded
• Time lags in building infrastructure may occur and the problem will not be resolved in the short-run
 Workers may not have enough information about job opportunities and the conditions in different regions, making it difficult for them to make informed decisions about moving

Level	Mark	Descriptor
	0	No rewardable material.
Level 1	1-3	Identification of generic evaluative comments. No supporting evidence/reference to context. No evidence of a logical chain of reasoning.
Level 2	4-6	Evidence of evaluation of alternative approaches. Some supporting evidence/reference to context. Evaluation is supported by a partially-developed chain of reasoning.
Level 3	7-8	Evaluation recognises different viewpoints and/or is critical of the evidence, leading to an informed judgement. Appropriate reference to evidence/context. Evaluation is supported by a logical chain of reasoning.

Question	Evaluate the impact that the size of a business has on its efficiency. Illustrate your answer with an appropriate diagram(s). Indicative content
10	Indicative content guidance Answers must be credited by using the level descriptors (below) in line with the general marking guidance. The indicative content below exemplifies some of the points that candidates may make, but this does not imply that any of these must be included. Other relevant points must also be credited. Quantitative skills assessed: QS4: Construct and interpret a range of standard graphical forms. QS9: Interpret, apply and analyse information in written, graphical, tabular and numerical forms.
	 Larger businesses, such as Nestlé, might be more productively efficient than smaller businesses (producing at the MES) Nestlé has access to more resources and economies of scale, which can lead to increased efficiency compared to smaller food-producing businesses Large production runs in producing food and beverages will lower unit costs, and will enable fixed costs to be spread over a larger output. This may enable the business to produce at the productively efficient level of output
	 LRAC C₁ Q Q₂ Output The large businesses produce at Q₂ compared to Q and is able to produce at a lower cost C₁ Large businesses, such as Nestlé, have specialised division of labour or
	• Large businesses, such as Nestle, have specialised division of labour of capital equipment e.g. specialist packaging machines. These might improve efficiency in production, lowering average cost when producing at a higher level of output
	 Large businesses might be more dynamically efficient The large business likely to have more price setting ability in the market allowing them to set higher prices and make supernormal profits. The supernormal profits can be reinvested into improving production or better-quality capital, investing in research and development

	 Small businesses in perfect competition/monopolistic competition are unable to make supernormal profits in the long-run and are therefore unable to invest in improving dynamic efficiency Large businesses that are cross-subsidising might be more allocatively efficient than smaller firms as they can reallocate profits to lower the prices of essential goods NB: award a maximum of level 3 if no appropriate diagram is drawn Accept reverse argument as KAA
--	---

Level	Mark	Descriptor
	0	No rewardable material.
Level 1	1-3	Displays isolated, superficial or imprecise knowledge and understanding of economic terms, principles, concepts, theories and models. Use of generic material or irrelevant information or inappropriate examples. Descriptive approach which has no chains of reasoning.
Level 2	4-6	Displays elements of knowledge and understanding of economic terms, principles, concepts, theories and models. Limited application of knowledge and understanding to economic problems in context. A narrow response or superficial, only two-stage chains of reasoning in terms of cause and/or consequence.
Level 3	7-9	Demonstrates accurate knowledge and understanding of economic terms, principles, concepts, theories and models. Ability to apply knowledge and understanding to some elements of the question. Some evidence and contextual references are evident in the answer. Analysis is clear and coherent. Chains of reasoning in terms of cause and/or consequence are evident but they may not be developed fully or some stages are omitted.
Level 4	10-12	Demonstrates accurate and precise knowledge and understanding of economic terms, principles, concepts, theories and models. Ability to link knowledge and understanding in context using appropriate examples which are fully integrated to address the broad elements of the question. Analysis is clear, coherent, relevant and focused. The answer demonstrates logical and multi-stage chains of reasoning in terms of cause and/or consequence.



Level	Mark	Descriptor
	0	No evaluative comments.
Level 1	1-3	Identification of generic evaluative comments.
		No supporting evidence/reference to context.
		No evidence of a logical chain of reasoning.
Level 2	4-6	Evidence of evaluation of alternative approaches.
		Some supporting evidence/reference to context.
		Evaluation is supported by a partially-developed chain of reasoning.
Level 3	7-8	Evaluation recognises different viewpoints and/or is critical of the evidence,
		leading to an informed judgement.
		Appropriate reference to evidence/context.
		Evaluation is supported by a logical chain of reasoning.

PMT